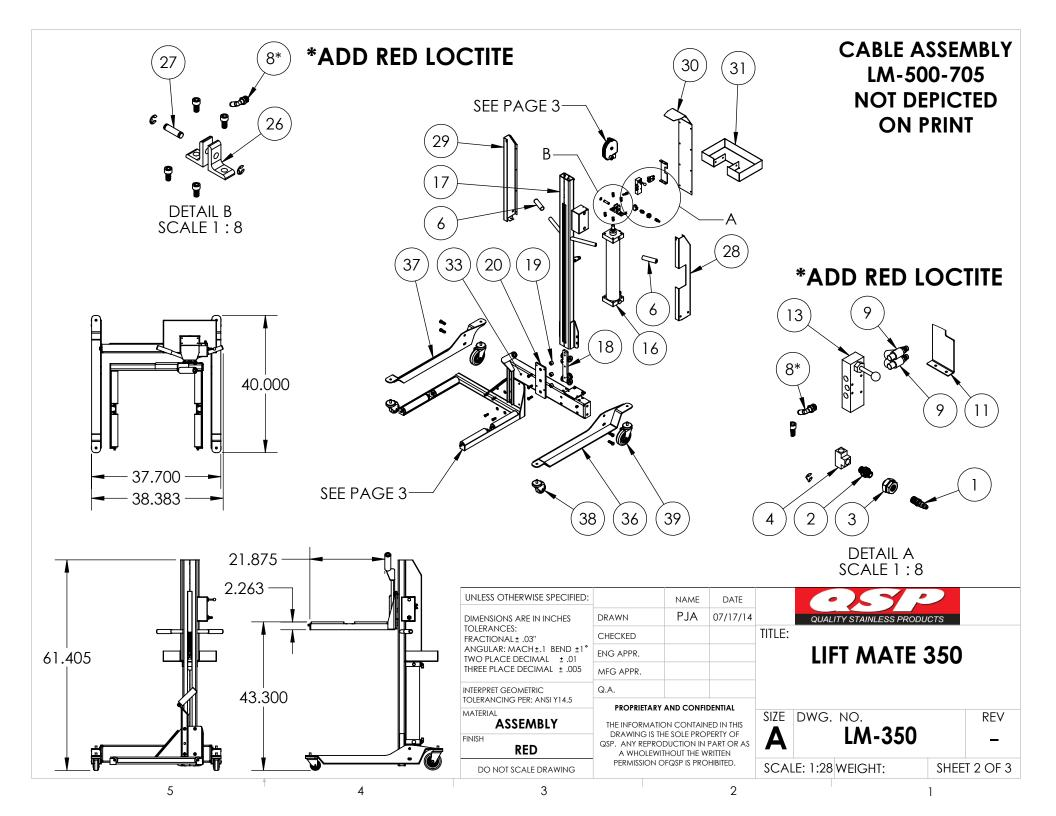
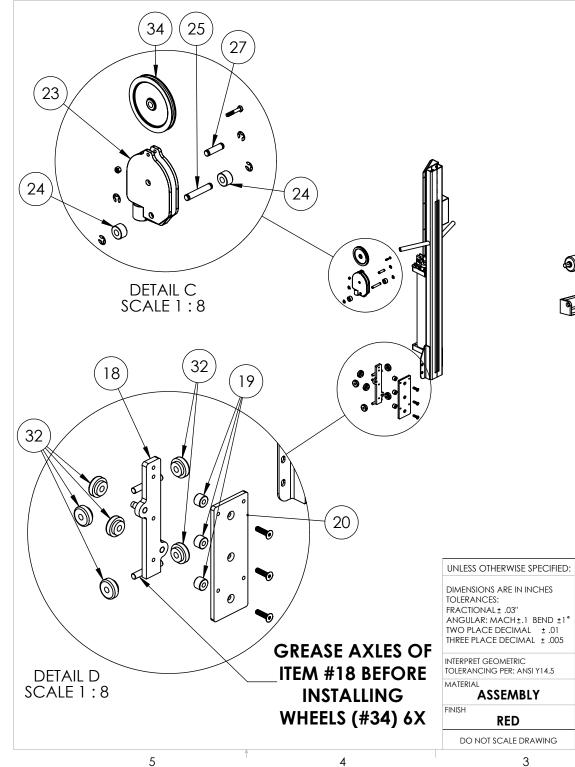
	1		
ITEM NO.	PART NUMBER	DESCRIPTION	QTY.
1	1030	QUICK DISCONNECT 1/4 NPT	1
2	108-60	CHECK VALVE 1/4 NPT	1
3	1345	1/4 NPT-3/4-16 THD	1
4	1347	AIR LINE TEE 1/4 NPT	1
5	137-71	YELLOW COIL HOSE 4 1/2 COIL	1
6	8000-8	GRIP	2
7	F-1/2NPT X 3/8T L	1/2 NPT X 3/8 TUBE ELBOW	2
8*	F-1/4 X 1/4NPT L	.25 TUBE X .25NPT ELBOW	1
9	F-1/4NPTX3/8T FCL	FLOW CONTROL ELL 3/8 NPT	2
10	H-LM-350 HW	LM-350 HARDWARE KIT	1
11	LM-200-172	CONTROL BOX COVER	1
12	LM-200-415	ROLLER SUPPORT	1
13	LM-200-901	AIR VALVE	1
14	LM-200-R-152	ROLLER	1
15	LM-350-10	LM-350 DECAL KIT	1
16	LM-350-100	HD Cylinder 100 B- 500 S	1
17	LM-350-112	COLUMN WELDED ASSY	1
18	LM-350-117	TROLLEY WELDMENT	1
19	LM-350-119	SPACER	3
20	LM-350-120	SUPPORT PLATE	1
21	LM-350-122	FORK WELDMENT	1
22	LM-350-131	ROLLER	4

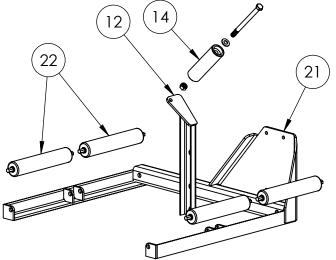
ITEM NO.	PART NUMBER	DESCRIPTION	QTY.
23	LM-350-136	PULLEY WELDMENT LM-350	1
24	LM-350-137	ROLLER	2
25	LM-350-140	ROLLER PIN	1
26	LM-350-141	CABLE RETAINER	2
27	LM-350-142	PULLEY PIN	2
28	LM-350-144	COVER LH	1
29	LM-350-145	COVER LH	1
30	LM-350-146	COVER REAR	1
31	LM-350-147	TOOL TRAY	1
32	LM-350-148	ROLLER-TROLLEY	6
33	LM-350-149	CHANNEL ASSY	1
34	LM-500-301	PULLEY 5" OD X 1/2" W	1
35	LM-500-705	LM-500 CABLE ASSEMBLY	1
36	LM-350-714	CASTER SUPPORT RH	1
37	LM-350-715	CASTER SUPPORT LH	1
38	LM-200-931	CASTER 3" DIA WHEEL	2
39	LM-200-930	CASTER 5" DIA WHEEL	2
40	T-1/4 PU TUBE-FLEX	1/4 BLACK POLYURETHANE AIR LINE	0.75
41	T-3/8 PU BLACK TUBE	3/8 PLACK POLYURETHANE TUBE	6

SEE SUBSEQUENT PAGES FOR DETAILS AND INSTRUCTION LIFTING CAPACITY = 350LBS LIFTING STROKE = 40" MINIMUM FLOOR CLEARANCE = .75"

			UNLESS OTHERWISE SPECIFIED:		NAME	DATE 07/17/14			\mathbf{P}	
NOT SHOWN IS INCLUDED IN H-LM-350-HW			TOLERANCES: FRACTIONAL±.03" C	DRAWN	I JA	07/17/14	4 QUALITY STAINLESS PRODUCTS TITLE: LIFT MATE 350			
				ENG APPR.						
			THREE PLACE DECIMAL ± .005	MFG APPR.					- 000	
				Q.A.						
A	A REMOVED LM-350-127, 128 & (4) Im-500-604; ADDED 03/11/19 03/11/19		TOLERANCING PER: ANSI Y14.5 MATERIAL ASSEMBLY FINISH	THE INFORMATI DRAWING IS T	PROPRIETARY AND CONFIDENTIAL THE INFORMATION CONTAINED IN THIS DRAWING IS THE SOLE PROPERTY OF SP. ANY REPRODUCTION IN PART OR AS)	REV	
REV.	DESCRIPTION	DATE	RED	A WHOLEWITHOUT TH		RITTEN				
REVISIONS			DO NOT SCALE DRAWING	PERMISSION	PERMISSION OFQSP IS PROHIBITED. SCALE: 1:36 WEIC			6 WEIGHT:	SHEE	T 1 OF 3
	5 4		3			2			1	







UNLESS OTHERWISE SPECIFIED:		NAME	DATE			· X 7			
DIMENSIONS ARE IN INCHES	DRAWN	PJA	07/17/14		QUAL	ITY STAINLESS I	PRODUCTS		
TOLERANCES: FRACTIONAL ± .03"	CHECKED			TITLE:					
ANGULAR: MACH ±.1 BEND ±1° TWO PLACE DECIMAL ±.01	ENG APPR.			LIFT MATE 350					
THREE PLACE DECIMAL ± .005	MFG APPR.								
INTERPRET GEOMETRIC	Q.A.								
ASSEMBLY	PROPRIETARY AND CONFIDENTIAL THE INFORMATION CONTAINED IN THIS			SIZE	DWG.		REV		
FINISH RED	DRAWING IS QSP. ANY REPRO A WHOLEW		PART OR AS	Α		LM-3	50	-	
DO NOT SCALE DRAWING	PERMISSION OFQSP IS PROHIBITED.		SCAI	E: 1:24	WEIGHT:	SHEE	T 3 OF 3		
3			2				1		